

DSF presents

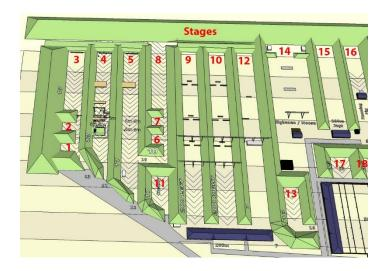
Copenhagen Open & Nordic Championships 2019

- International sanctioning - LEVEL III

Number of stages total: 18

Shooting areas: 18





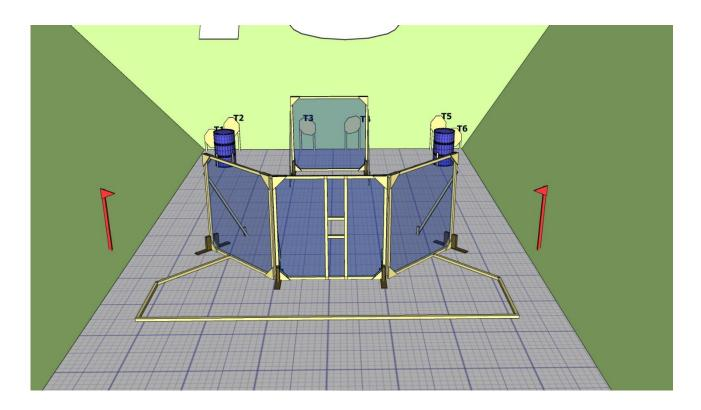
Stage number	Shooting range	Туре	Rounds min.	Page
Stage 1	Range 13 A	Short	12	3
Stage 2	Range 13 B	Short	12	4
Stage 3	Range 13	Long	32	5
Stage 4	Range 12	Medium	24	6
Stage 5	Range 11	Medium	24	7
Stage 6	Range 10A	Short	12	8
Stage 7	Range 10B	Short	12	9
Stage 8	Range 10	Long	32	10
Stage 9	Range 9	Medium	24	11
Stage 10	Range 8	Medium	24	12
Stage 11	Range 17	Short	12	13
Stage 12	Range 7	Long	32	14
Stage 13	Range 16	Short	12	15
Stage 14	Range 6	Short	12	16
Stage 15	Range 5	Medium	24	17
Stage 16	Range 4	Short	12	18
Stage 17	Range 15	Medium	24	19
Stage 18	Range 14	Short	12	20

Ratio: Long: 3 Medium: 6 Short: 9

Total stages: 18 Total rounds: 348

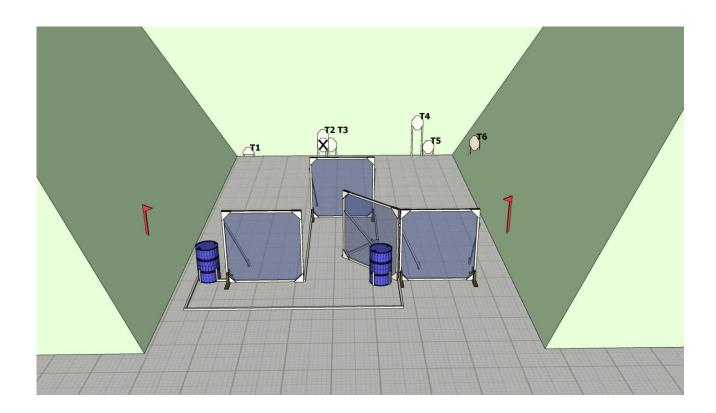


Stage 1 (Range 13 A)		
Stage type	Short Course	
Targets	6 IPSC targets.	
Rounds to be scored	12	
Start position	Anywhere inside the designated area.	
Handgun ready condition		
Time starts	On audible signal	
Procedure	After start signal, engage all targets.	
Safety angles	Indicated by flags	
Notes		






Stage 2 (Range 13 B)		
Stage type	Short Course	
Targets	6 IPSC targets.	
Rounds to be scored	12	
Start position	Anywhere inside the designated area.	
Handgun ready condition	Loaded, lying flat on either barrel.	
Time starts	On audible signal	
Procedure	After start signal, engage all targets, weak hand only.	
Safety angles	Indicated by flags	
Notes		



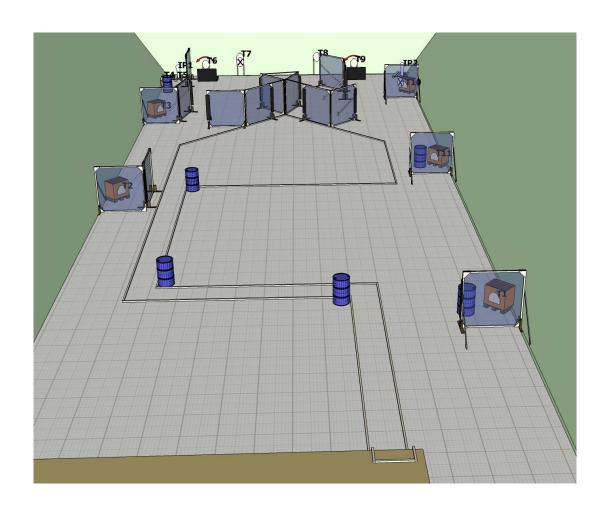


	Stage 3 (Range 13)
Stage type	Long Course
Targets	13 IPSC targets, 6 IPSC Metal Plates.
Rounds to be scored	32
Start position	Sitting on stool, both hands flat on table on the 2 marks.
	Feet touching stool legs, as demonstrated by RO.
Handgun ready condition	Chamber empty, magazine inserted, revolvers are loaded,
	lying flat on table muzzle pointing down range.
Time starts	On audible signal
Procedure	After start signal, engage all targets.
Safety angles	90 Degrees
Notes	






	Stage 4 (Range 12)
Stage type	Medium Course
Targets	11 IPSC targets, 2 IPSC Poppers.
Rounds to be scored	24
Start position	Sitting on berm, both hands flat on knees, as demonstrated
	by RO.
Handgun ready condition	
Time starts	On audible signal
Procedure	After start signal, engage all targets. Popper P1 activates
	moving target T6 and Popper P2 activates moving target T9
	which are visible at rest.
Safety angles	90 Degrees
Notes	



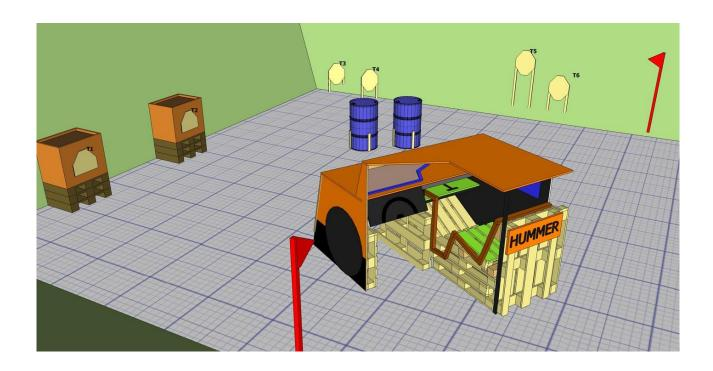


	Stage 5 (Range 11)
Stage type	Medium Course
Targets	10 IPSC targets, 4 IPSC Poppers.
Rounds to be scored	24
Start position	Toes touching green bar. Holding 1 suitcase in each hand, as demonstrated by RO.
Handgun ready condition	
Time starts	On audible signal
Procedure	After start signal, engage all targets.
Safety angles	90 Degrees
Notes	



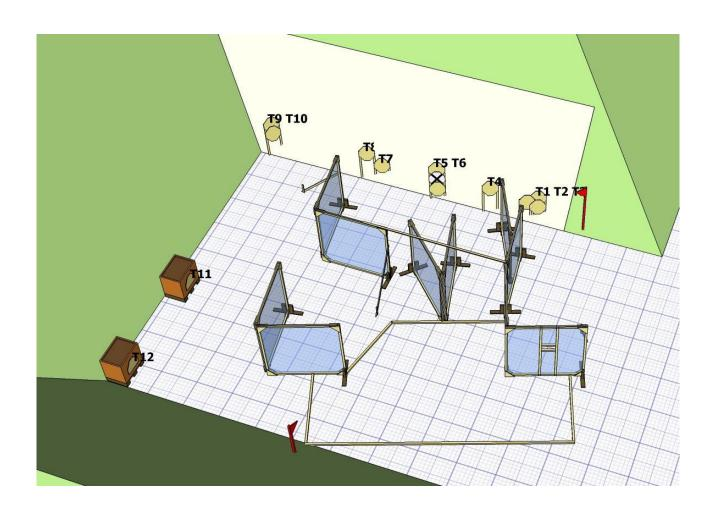


Stage 6 (Range 10A)		
Stage type	Short Course	
Targets	6 IPSC targets.	
Rounds to be scored	12	
Start position	Sitting in the seat of the car, as demonstrated by RO.	
Handgun ready condition	Loaded with empty chamber, revolvers are loaded. Gun	
	lying flat on glove compartment.	
Time starts	On audible signal	
Procedure	After start signal, engage all targets.	
Safety angles	Indicated by flags.	
Notes		



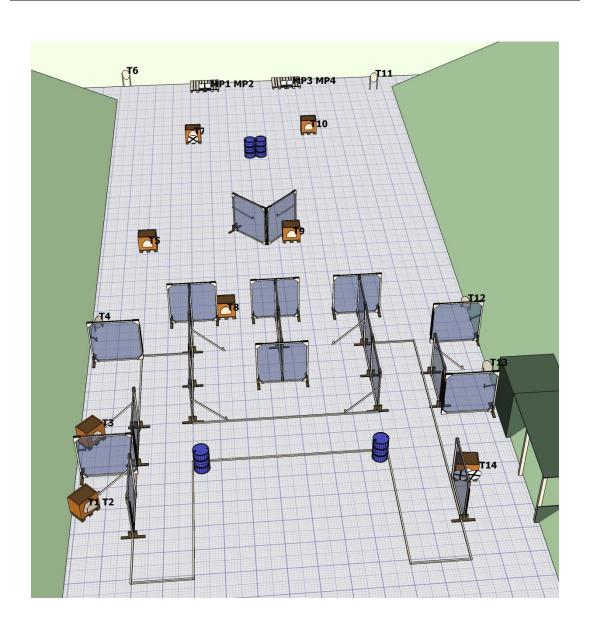


Stage 7 (Range 10B)		
Stage type	Short Course	
Targets	12 IPSC targets.	
Rounds to be scored	12	
Start position	Anywhere inside the designated area.	
Handgun ready condition		
Time starts	On audible signal	
Procedure	After start signal engage all targets, with a minimum of	
	1 round per target.	
Safety angles	Indicated by flags.	
Notes		






Stage 8 (Range 10)		
Stage type	Long Course	
Targets	14 IPSC targets, 4 IPSC Metal Plates.	
Rounds to be scored	32	
Start position	Anywhere inside the designated area.	
Handgun ready condition	Chamber and magwell/cylinder empty.	
Time starts	On audible signal.	
Procedure	After start signal engage all targets.	
Safety angles	90 Degrees.	
Notes		



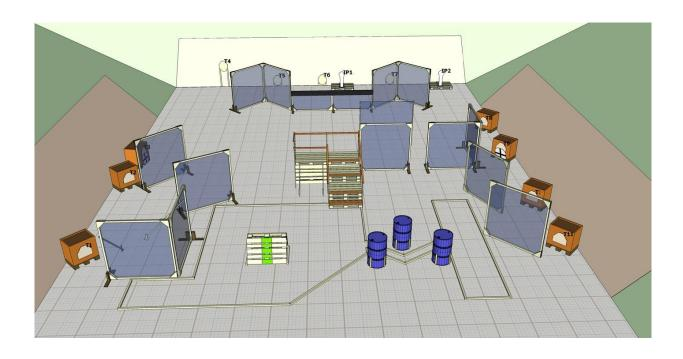


	Stage 9 (Range 9)
Stage type	Medium Course
Targets	9 IPSC targets, 6 IPSC Metal Plates.
Rounds to be scored	24
Start position	Heels touching Green bar, as demonstrated by the RO.
Handgun ready condition	
Time starts	On audible signal.
Procedure	After start signal engage all targets. Pulling handle will
	flip down no shoots.
Safety angles	90 Degrees.
Notes	



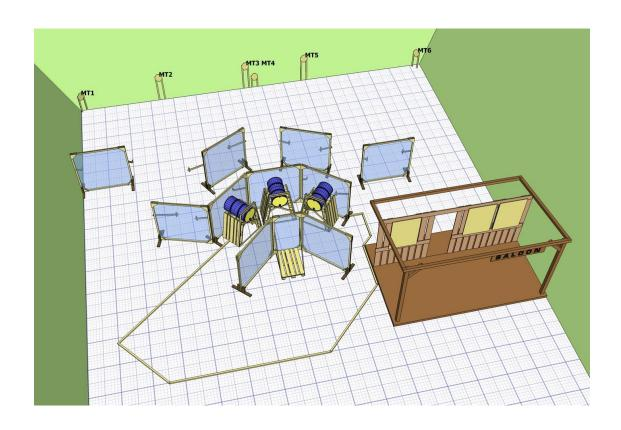


	Stage 10 (Range 8)
Stage type	Medium Course
Targets	11 IPSC targets, 2 IPSC Poppers.
Rounds to be scored	24
Start position	Leaning against pallet on green mark facing uprange,
	as demonstrated by RO.
Handgun ready condition	
Time starts	On audible signal.
Procedure	After start signal engage all targets.
Safety angles	90 Degrees.
Notes	



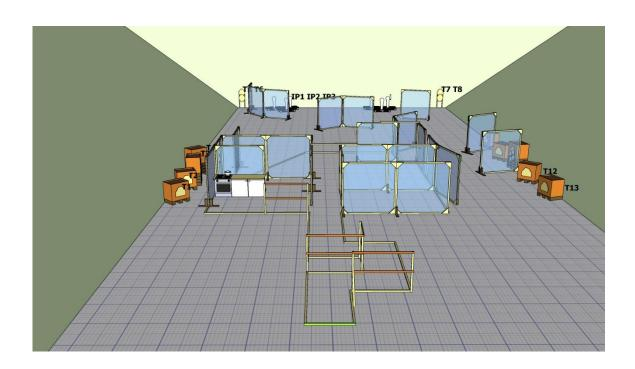


Stage 11 (Range 17)		
Stage type	Short Course	
Targets	6 IPSC Mini Targets.	
Rounds to be scored	12	
Start position	Anywhere inside the designated area.	
Handgun ready condition		
Time starts	On audible signal.	
Procedure	After start signal engage all targets.	
Safety angles	90 Degrees.	
Notes		



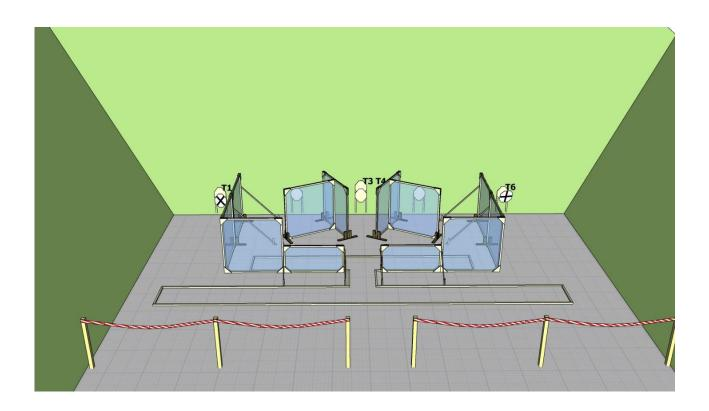


Stage 12 (Range 7)	
Stage type	Long Course
Targets	13 IPSC Targets, 6 IPSC Poppers.
Rounds to be scored	32
Start position	Heels touching green bar, as demonstrated by the RO.
Handgun ready condition	Loaded, all other magazines/clips placed in cooking pot.
Time starts	On audible signal.
Procedure	After start signal engage all targets.
Safety angles	90 Degrees.
Notes	



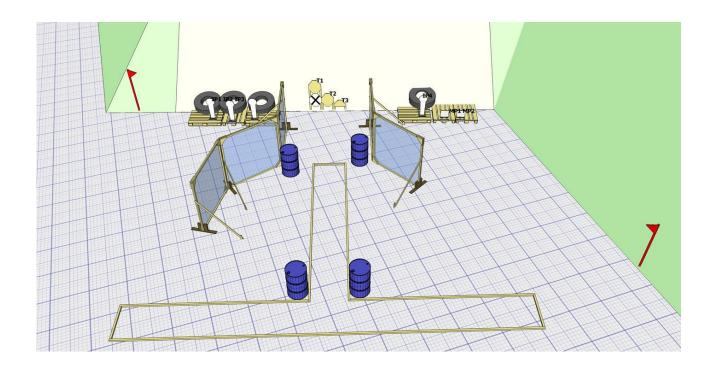


Stage 13 (Range 16)	
Stage type	Short Course
Targets	6 IPSC Targets.
Rounds to be scored	12
Start position	Anywhere inside the designated area.
Handgun ready condition	
Time starts	On audible signal.
Procedure	After start signal engage all targets.
Safety angles	90 Degrees.
Notes	






	Stage 14 (Range 6)
Stage type	Short Course
Targets	3 IPSC Targets, 4 IPSC Poppers, 2 IPSC Metal Plates.
Rounds to be scored	12
Start position	Anywhere inside the designated area.
Handgun ready condition	
Time starts	On audible signal.
Procedure	After start signal engage all targets, strong hand only.
Safety angles	90 Degrees.
Notes	



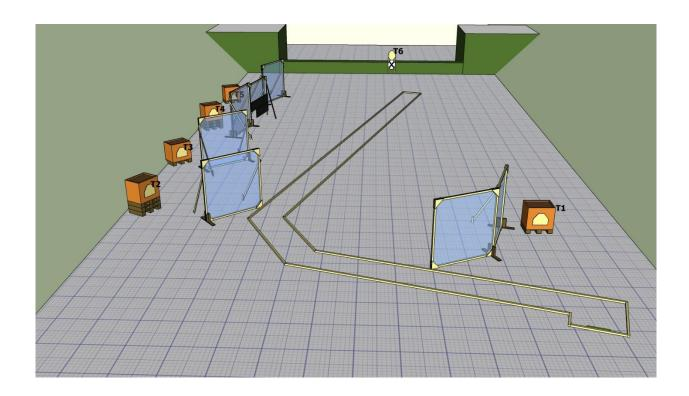


	Stage 15 (Range 5)
Stage type	Medium Course
Targets	10 IPSC Targets, 2 IPSC Poppers, 2 IPSC Metal Plates.
Rounds to be scored	24
Start position	Standing facing downrange, hands touching green
	marks on stick, as demonstrated by RO.
Handgun ready condition	
Time starts	On audible signal.
Procedure	After start signal engage all targets.
Safety angles	90 Degrees.
Notes	



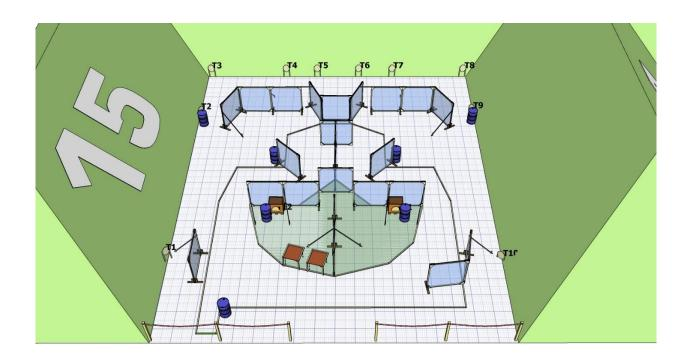


Stage 16 (Range 4)	
Stage type	Short Course
Targets	6 IPSC Targets.
Rounds to be scored	12
Start position	Heels touching green bar, as demonstrated by the RO.
Handgun ready condition	
Time starts	On audible signal.
Procedure	After start signal engage all targets.
Safety angles	90 Degrees.
Notes	





Stage 17 (Range 15)	
Stage type	Medium Course
Targets	12 IPSC Targets.
Rounds to be scored	24
Start position	Heels touching green bar, as demonstrated by the RO.
Handgun ready condition	Chamber and magwell/cylinder empty, lying flat on a table, all magazines/clips placed on other table.
Time starts	On audible signal.
Procedure	After start signal engage all targets.
Safety angles	90 Degrees.
Notes	





Stage 18 (Range 14)	
Stage type	Short Course
Targets	10 IPSC Targets, 2 IPSC Metal Plates.
Rounds to be scored	12
Start position	Anywhere inside the designated area.
Handgun ready condition	
Time starts	On audible signal.
Procedure	After start signal engage all targets, with a minimum of
	1 round per target.
Safety angles	90 Degrees.
Notes	

